

Product Catalog



Box Ráils Fuel Tanks Tool Boxes Running Boards Wide Load Signs Specialty Products



14



FUELTANKS & TANK/TOOLBOX COMBOS

ALL our fuel transfer tanks are built to high standards by skilled craftsman... "Here in Canada"

- \bigstar Powder coating available as option;
- ☆ 0.125" thick aluminum construction;
- ☆ Fully welded internal baffles;
- ☆ T.I.G. Welded lap joints on all seams;
- \bigstar Pressure tested and inspected;
- ☆ c/w vented cap with steel threaded insert;
- Available in smooth or checker plate;
- \bigstar ATV storage optional on most models;
- ☆ Sliding trays, shocks, hidden fillers and many other options available.

MODEL	CAPACITY	DIM (W x D x T)	NOTES
CC-805	38 G (175 L)	60 x 10 x 20	Vertical
CC-810	38 G (175 L)	60 x 20 x 10	Horizontal
CC-810 S/B	35 G (160 L)	60 x 20 x 10	Notched Short Box
CC-815	95 G (435 L)	60 x 24 x 20	
CC-815 S/B	90 G (408 L)	60 x 24 x 20	Notched Short Box
CC-820	88 G (399 L)	60 x 30 x 24	"L" Shaped
CC-820 S/B	80 G (365 L)	60 x 30 x 24	Notched for Short Box
CC-830	46 G (210 L)	60 x 24 x 24	Vertical Tank with Box
CC-830 S/B	46 G (210 L)	60 x 24 x 24	Notched for Short Box
CC-835	46 G (210 L)	60 x 24 x 24	Box on top of tank (Fill/Pump Hidden)
CC-835 S/B	41 G (185 L)	60 x 24 x 24	Notched for Short Box
CC-840	88 G (399 L)	60 x 30 x 24	"L" Tank c/w Tool Box
CC-840 S/B	80 G (365 L)	60 x 30 x 24	Notched for Short Box
CC-860 S/B	65 G (295 L)	60 x 25 x 18	c/w ATV Sortage & Ramps
CC-870	46 G (210 L)	60 x 24 x 24	c/w Door for Fuel Filler
CC-870 S/B	41 G (185 L)	60 x 24 x 24	Notched for Short Box
CC-880	85 G (385 L)	60 x 38 x 20	c/w ATV Storage & Cab Guard









CUSTOM ORDERS ARE OUR SPECIALITY. We can design and build to fit your application.













TOOL BOXES










ALL our tool boxes are built to high standards by skilled craftsman... "Here in Canada"

- Powder coating available as option;
- ☆ 0.125" thick aluminum construction;
- 🛧 Stainless steel locks standard;
- ☆ T.I.G. Welded joints on all seams;
- ☆ Shocks available for lids;
- 🛧 Sliding removable trays available;
- Available in smooth or checker plate;
- \bigstar Many custom options available;
- \bigstar ATV storage optional on most models.

CUSTOM ORDERS ARE OUR SPECIALTY. We can design and build to fit your application.



MODEL	DESCRIPTION	DIM (W x H x L)	NOTES
CC-405	Side box 3' to 8' lengths.	12" x 13" x various	Sits over box rail.
CC-410	Wheel well box 3' to 8' lengths.	8" x 20" x various	Sits on box floor and spans wheel well.
CC-415	Wheel well/Side box 3' to 8' lengths.	12" x 25" x various	Combines CC-405 and CC-410.
CC-425	X-over box dual lid. (shown)	70″ x 16″ x 20″	Sits on box rails.
CC-420	X-over box single lid.	Hangs down 8 ½"	Leaves full box length underneath.
CC-505	Dry box.	60" x 24" x 24"	Optional 3' or 4'.
CC-525	Dry box w/ ATV storage.	60" x 20" x 20"	Storage for ATV c/w removable ramps.







- ☆ Our Cabguards offer protection and great looks;
- Annufacture from Anodized Aluminum tubing;
- ★ T.I.G. welded construction;
- \bigstar Most makes and models available;

Industries

☆ Fully customizable.

CC

 \bigstar Stow and go model features easily removable rear rack.

OPT CODE	DESCRIPTION
A	Extra long gussets (for x-over toolbox).
В	Antennae mounting bracket.
C	Vertical "Horns" on top of rack.
D	Cut outs for rear facing lights (6" x 6").
E	Oval turnsignal boxes (lights extra).
F	Center filled with 3 pipes.
G	Emergency beacon mount.
S	Extra wide $(3'' \times 1'/_2'')$ wide tubing on sides.
М	Expanded mesh fill in.
LX	c/w diamond and horizontal tubes.
EX	Rails extra wide for plywood box liner.





CC-2799 Stow and Go Cargo Rack in use










WIDE LOAD SIGNS



- ☆ Heavy duty pilot sign package perfect for rough roads and "off highway" loads;
- ☆ All Pilot Sign packages come with a full compliment of L.E.D. lighting including 8-interior lights, (4) 7" round amber flashers, and (2) 8" diameter amber strobe lights;
- All wires are soldered and heat shrunk (no butt connectors);
- \bigstar Each set of lights is internally protected with a 15 amp fuse.


















- ☆ Our Running Boards and Accessories are built from 0.125" thick Checker Plate Aluminum;
- ☆ Fully welded construction;
- \bigstar Rugged and durable;
- \bigstar Best protection available for your truck;
- ☆ Box caps and liners available for most makes and models.







CUSTOM ORDERS ARE OUR SPECIALITY. We can design and build to fit your application.







SERVICE CANOPIES

- \bigstar Aluminum construction;
- 🛧 Heavy duty sides;
- Many options for compartments;
- 🛧 SS compression latches;
- ☆ SS door hinges;
- \bigstar Gas shocks on openings;
- ☆ Lightweight and durable;
- ☆ Completely customizable.







500 HO 🛙



Industries

CC







SPECIALTY PRODUCTS



CC-910 CG ATV rack with ramps



- \bigstar We have a fully equipped custom shop;
- ☆ Design and fabrication of most any aluminum, steel or stainless steel projects is our specialty;
- ☆ If you don't see what you are looking for, just ask;
- ☆ Our skilled craftsmen can bring your ideas to life;



CUSTOM ORDERS ARE OUR SPECIALTY. We can design and build to fit your application.

